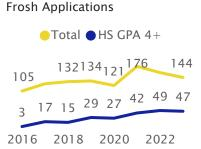
# **Philosophy**

### Admission Profile (CA Residents)



Frosh Ratios			
Fall	Admit %	Yield %	
2020	66%	18%	
2021	69%	16%	
2022	62%	13%	
2023	76%	16%	
Avg.	68%	16%	

Transfer Applications			
●Total ●Prior GPA 3.5+			
126 <sub>9</sub>	1 123 1 38 30	131 6 39 <sup>5</sup>	89 91 2 38 35
	2018		

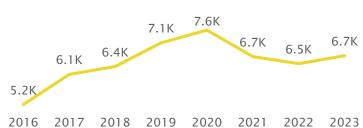
Transfer Ratios				
Fall	Admit %	Yield %		
2020	79%	25%		
2021	84%	16%		
2022	78%	14%		
2023	76%	17%		
Avg.	79%	19%		

## Fall Enrollment

Headcount of Majors



## Undergraduate Credit Hours Taught in the Department



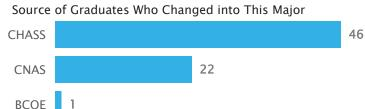
## Major Migrations (Frosh Cohorts from 2014 to 2018 Who Graduated within 6 Years)

Destination of Graduates Who Left This Major

CHASS

BCOE 2

Business 1



## Entering Cohort 1-Year Retention (Fall-to-Fall Persistence in Any Program at UCR)

Frosh Retention





## 90% 88% 86% 91% 91% 79%

2014 2015 2016 2017 2018 2019 2020 2021 2022

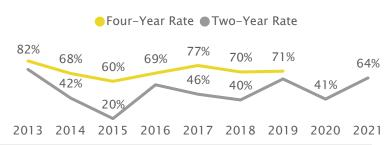
## **Entering Cohort Graduation (Finished Any Program at UCR)**Frosh Graduation



2011 2012 2013 2014 2015 2016 2017 2018 2019

### **Transfer Graduation**

Transfer Retention



## Equity Gaps (2018-2022 Fall Cohorts)

Frosh 1st-Term GPA, 1-Year Retention & 1-Year Standing

URM	GPA	Enrolled Next Fall	Good Standing
Non-URM	2.95	87%	88%
URM	2.66	84%	78%

## Transfer 1st-Term GPA, 1-Year Retention & 1-Year Standing

URM	GPA	Enrolled Next Fall	Good Standing
Non-URM	2.94	80%	95%
URM	3.00	90%	86%