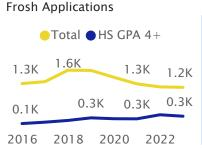
Sociology

Admission Profile (CA Residents)



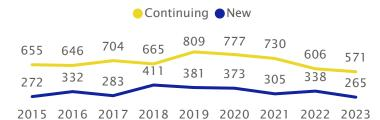
Frosh Ratios								
Fall	Admit %	Yield %						
2020	51%	23%						
2021	50%	18%						
2022	67%	17%						
2023	73%	17%						
Avg.	60%	19%						



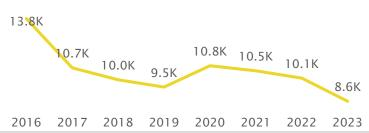
%
%
%
%
%
%
֡֡֜֜֜֜֜֜֜֜֜֜֜֜֜֜֜֜֜֜֜֜֜֜֜֜֜֜֜֜֜֜֜֜֜֜֜

Fall Enrollment

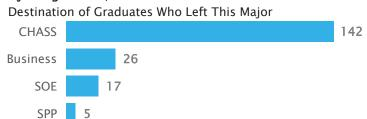
Headcount of Majors

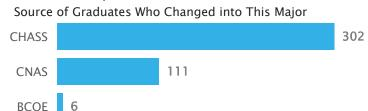


Undergraduate Credit Hours Taught in the Department



Major Migrations (Frosh Cohorts from 2014 to 2018 Who Graduated within 6 Years)

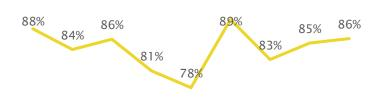




Entering Cohort 1-Year Retention (Fall-to-Fall Persistence in Any Program at UCR)

Frosh Retention





2014 2015 2016 2017 2018 2019 2020 2021 2022

2014 2015 2016 2017 2018 2019 2020 2021 2022

Entering Cohort Graduation (Finished Any Program at UCR) Frosh Graduation

Six-Year Rate Four-Year Rate 75% 72% 76% 73% 75% 73% 65% 64% 63% 61% 62% 61% 59% 58% 56%

67% 63%

Transfer Graduation

Transfer Retention

● Four-Year Rate ■Two-Year Rate 84% 85% 82% 83% 82% 81% 77% 66% 64% 60% 55% 53% 52% 47% 2013 2014 2015 2016 2017 2018 2019 2020 2021

2011 2012 2013 2014 2015 2016 2017 2018 2019

Equity Gaps (2018-2022 Fall Cohorts)

Frosh 1st-Term GPA, 1-Year Retention & 1-Year Standing

URM	GPA	Enrolled Next Fall	Good Standing
Non-URM	3.11	88%	93%
URM	2.78	86%	81%

Transfer 1st-Term GPA, 1-Year Retention & 1-Year Standing

Transier ist	remin di	7t, 1 Teal Retellition	i a i i cai stailaili	
URM	GPA	Enrolled Next Fall	Good Standing	
Non-URM	2.69	81%	87%	
URM	2.74	85%	86%	