



BOLD HEARTS. BRILLIANT MINDS. En Español







STATE OF THE COLLEGE

THE BARN / UC RIVERSIDE WEDNESDAY, OCTOBER 23, 2024





We at UCR would like to respectfully acknowledge and recognize our responsibility to the original and current caretakers of this land, water, and air: the Cahuilla, Tongva, Luiseño, and Serrano peoples and all of their ancestors and descendants, past, present, and future. Today this meeting place is home to many Indigenous peoples from all over the world, including UCR faculty, students, and staff, and we are grateful to have the opportunity to live and work on these homelands.

SUZY A. SHARWEED, ED.D.

DIRECTOR, CHASS ADVISING & ENROLLMENT MANAGEMENT



THE OCTAVE COLLECTORS

OSCAR CHILAPA, BASS JESS MACCARO, VOCALIST AARON GOODWIN, PIANO



SHANNON BRADY


2024 GRAD SLAM WINNER PH.D. CANDIDATE DEVELOPMENTAL PSYCHOLOGY



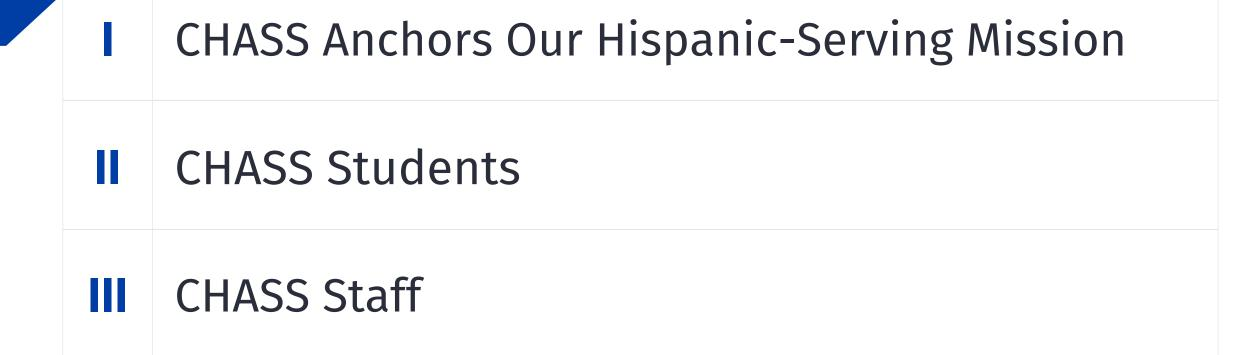
Is self-talk helpful for managing "Ican tryeagain" "aybe I'll this" "breathe. b" a+he" Age HO! n th **AGE**

DARYLE WILLIAMS

PROFESSOR AND DEAN COLLEGE OF HUMANITIES, ARTS, AND SOCIAL SCIENCES



STATE OF THE COLLEGE



V FY25 Budget Update

CHASS Faculty

VI Call to Action











UNDERGRAD ENROLLMENTS

(Fall 2023)

Ethnicity	Headcount -	%
Chicano/Latino	4,875	46.2%
Asian	3,118	29.6%
White	982	9.3%
Two or More Races	545	5.2%
International	476	4.5%
Black/African American	417	4.0%
Domestic Unknown	103	1.0%
Native Hawaiian/Pacific Islander	16	0.2%
American Indian/Alaskan Native	9	0.1%
Total	10,541	100.0%

Gender	Headcount	%
Female	6,066	57.5%
Male	4,142	39.3%
Nonbinary	243	2.3%
Not Specified	90	0.9%
Total	10,541	100.0%
Residency (Tuition Basis)	Headcount	%
CA Resident	9,973	94.6%
International	426	4.0%
	110	1 20/
Out of State	142	1.3%



SOURCE: UCR INSTITUTIONAL RESEARCH

UNDERGRAD ENROLLMENTS

(FALL 2023)

Undergraduate Details

First Generation	Headcount	%
Yes	5,899	56.0%
No	4,642	44.0%
Total	10,541	100.0%

Low Income Fee Waiver	Headcount	%
Yes	4,346	41.2%
Not Specified	10	0.1%
No	6,185	58.7%
Total	10,541	100.0%

Pell Recipient*	Headcount	%
Yes	5,166	49.0%
No	5,375	51.0%
Total	10,541	100.0%

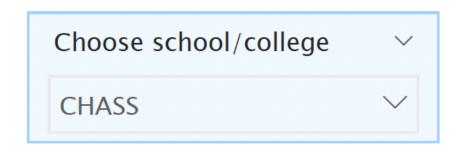




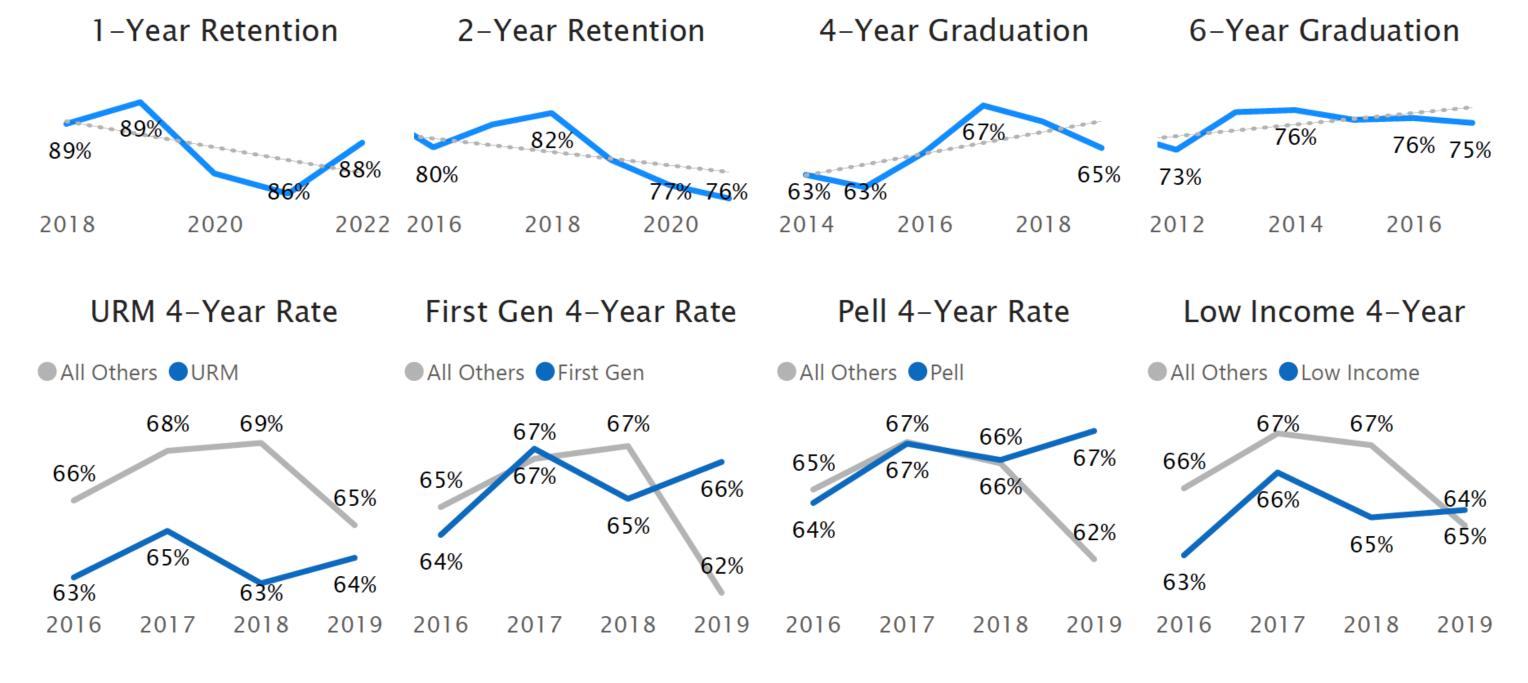


Undergraduate Retention & Graduation

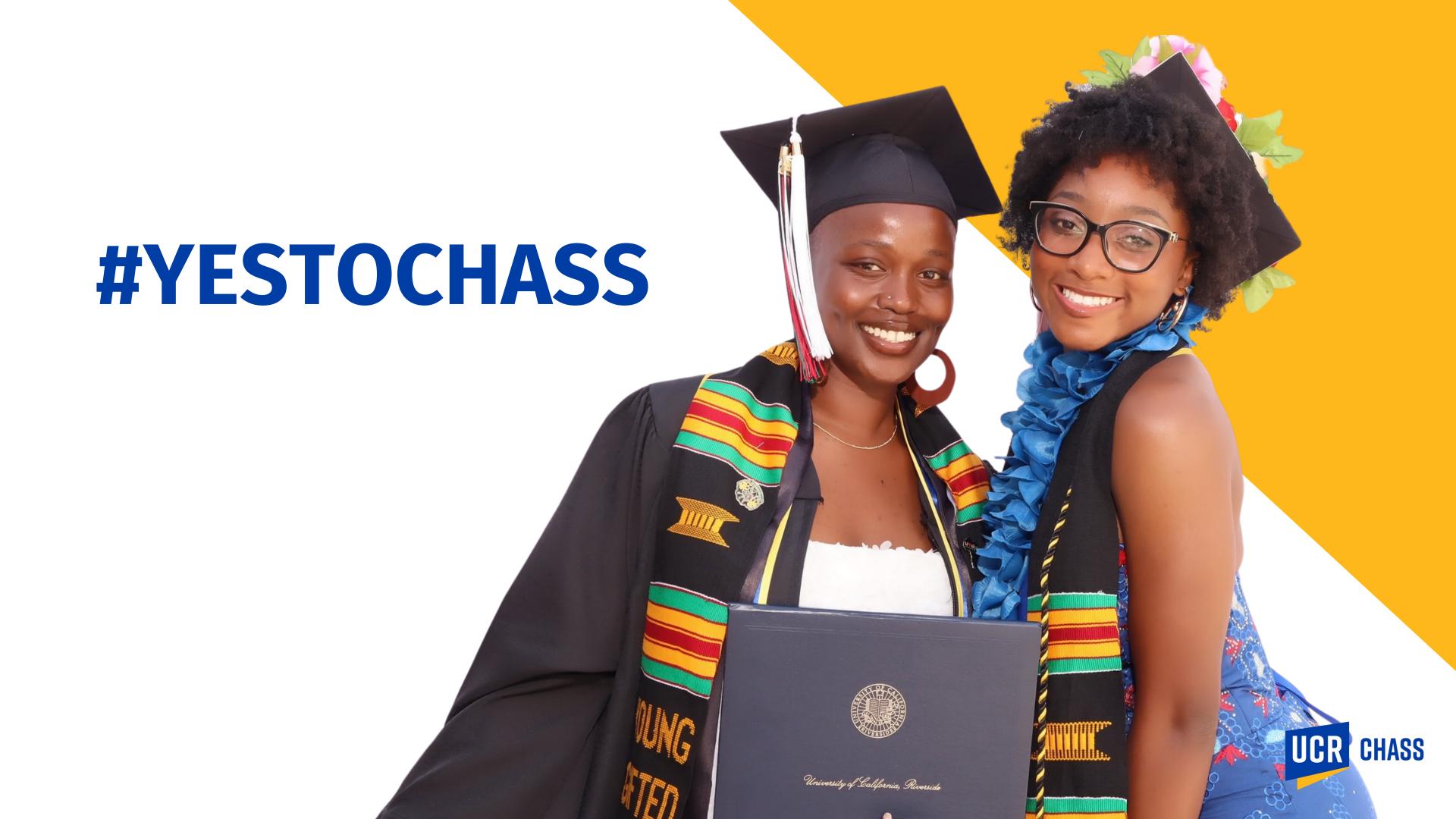
Cumulative outcomes for entering student cohorts in the school/college as of the third week of their first fall. Positive outcomes include graduation or retention in any program at UCR.



Frosh Outcomes by Entering Fall Cohort















STAFF TASK FORCE PRINCIPLES

Strengths-Based Approach

Alignment with College Mission

Strategic Task Force website and report



Global College Thinking Use of Qualitative and Quantitive Measures

AAU Membership and MSI Status

Long-Term Focus





TASK FORCE RECOMMENDATIONS

- Increase staffing across the college,
 benchmarking ratios to campus, UC, and association norms
- Institutionalize strategic workplace flexibility
- Expand mentorship and leadership programs among staff
- Formalize onboarding and career pathing from entry level to supervisory positions
- Improve staff retention ratios
- Develop CHASS Student-to-Staff Pathway
- Make Principles of Community legible and meaningful









KEHAULANI VAUGHN

Kanaka 'Ōiwi scholar

Ph.D. in Ethnic Studies from UC Riverside in 2017

Research engages Pacific

Islander and Indigenous feminist theorizations of land, environment, and regeneration









UNEARTHING TEOTIHUACAN



FACULTY NEEDS

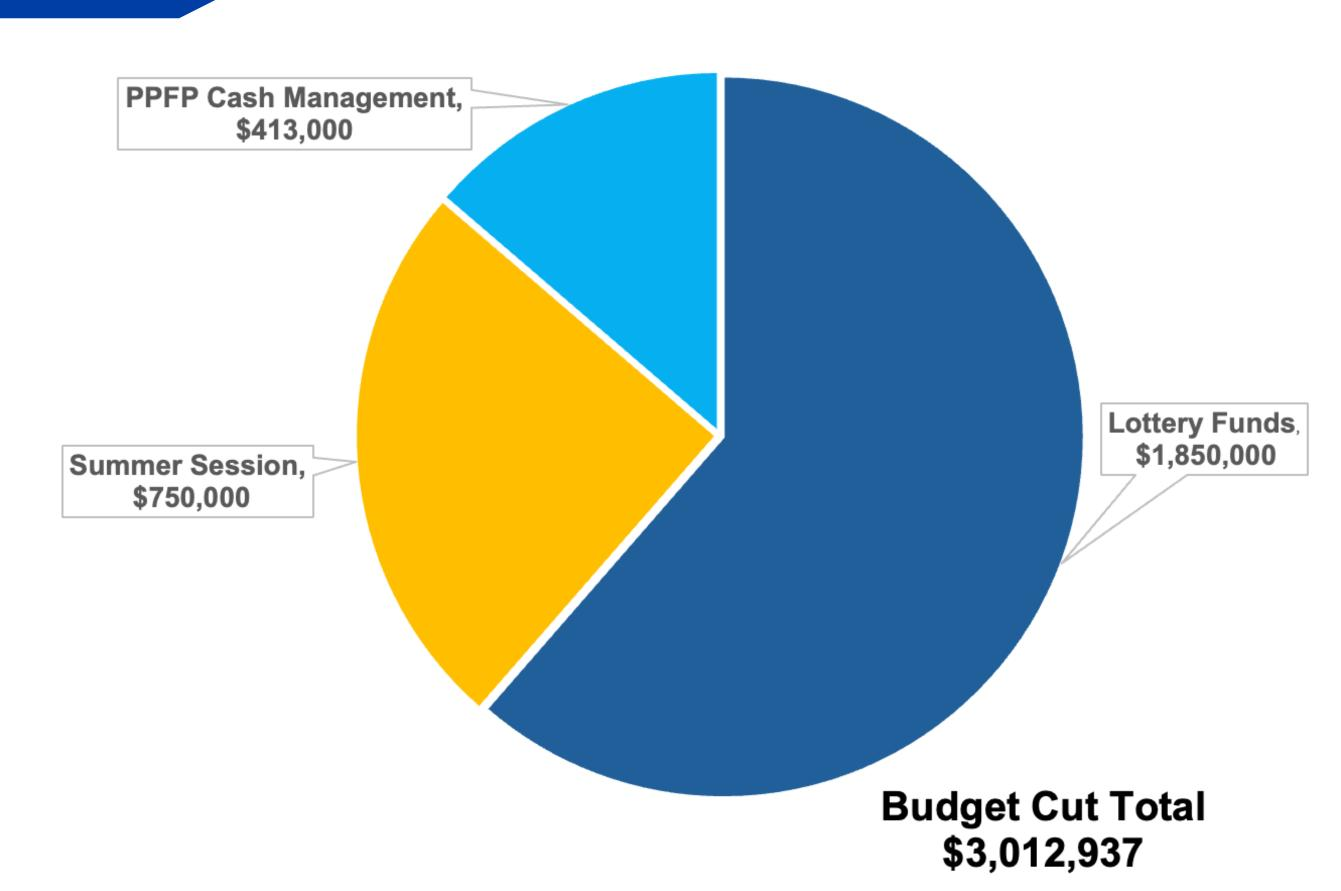
- Retentions
- Contracts and Grants
- Teaching and Research Space
- Partnerships with the FEC



FY25 Budget

More Budget Information




























DR. VERA MACHADO MACHADO MARTINEZ

M.A. SOCIOLOGY '71 PH.D. EDUCATION '79





2024 State of the College Presentation Materials



