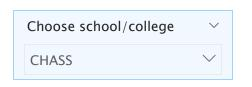
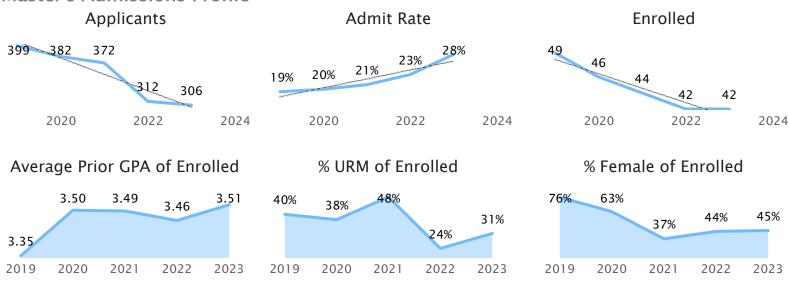
Graduate Admissions

Summary of fall admissions by level. Numbers here reflect original program and do not reflect any program or level changes after admission.

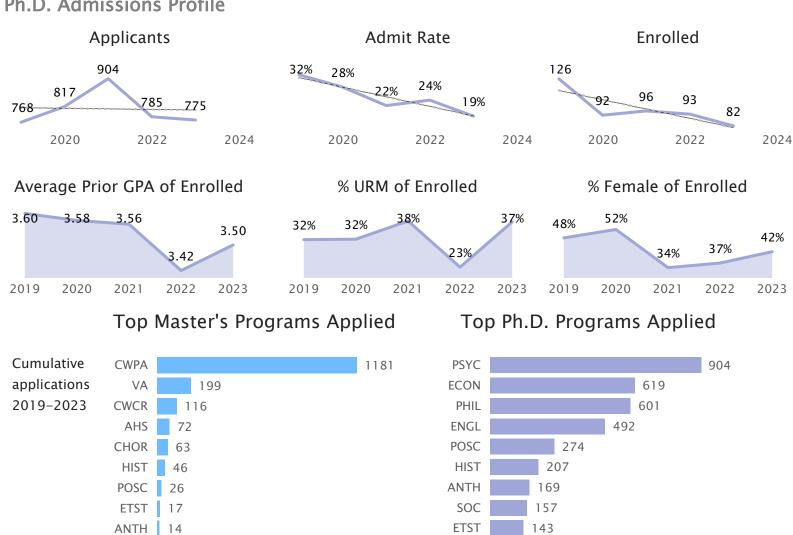






Ph.D. Admissions Profile

SEAS 10

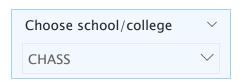


SPN

103

Fall Enrollment Trends

Measures of students declared in a program of the college/school and actively registered in units. Second majors of undergraduates and enroute master's by doctoral students are not reported here.



Summary Measures



^{*}FTE and credit hours include any courses taken in other colleges and schools.

Enrollment Diversity



Program Enrollment (Fall 2023)

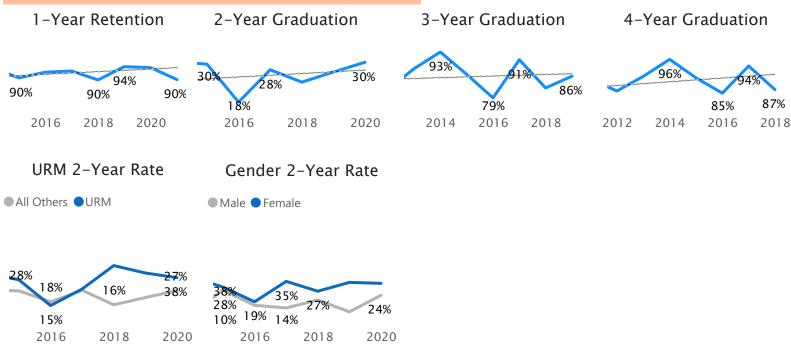


Graduate Retention & Graduation

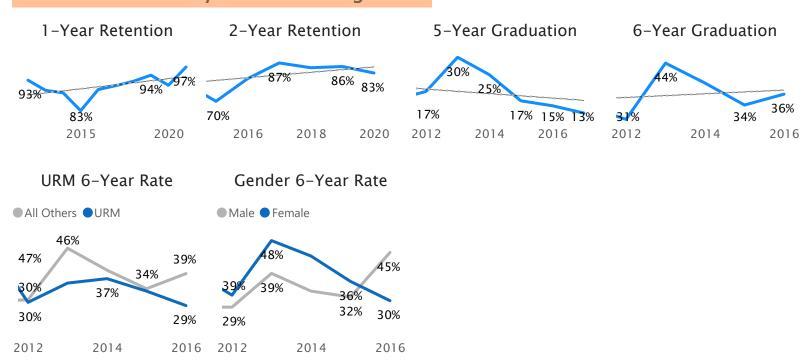
Cumulative outcomes for entering student cohorts in the school/college based on pooled annual starting cohorts. Positive outcomes include graduation or retention in any program at UCR.



Master's Outcomes by Annual Entering Cohort



Doctoral Outcomes by Annual Entering Cohort



^{*}Graduate cohorts include winter and spring admissions.

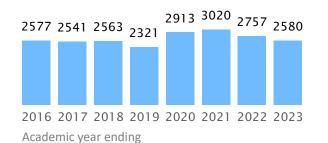
Degree Metrics

Count of degrees awarded and average calendar years to completion among the exiting cohort each academic year. Undergraduates with dual majors are counted separately for each major.

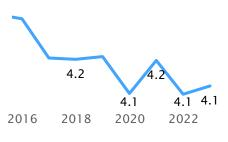


Undergraduate Degrees

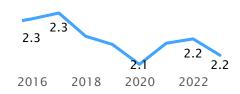
Bachelor's Degrees Awarded



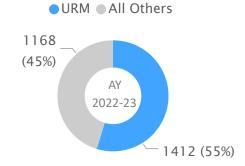
Frosh Time-to-Degree



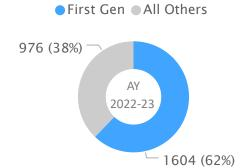
Transfer Time-to-Degree



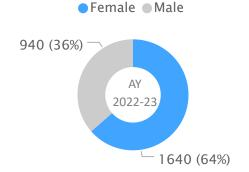
Degrees Earned by URM Students



Degrees Earned by First Gen

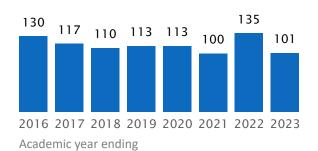


Degrees Earned by Women



Graduate Degrees

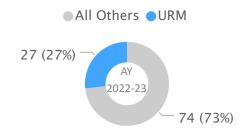
Master's Degrees Awarded



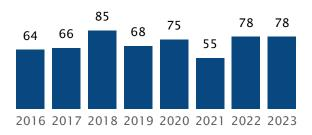
Master's Time-to-Degree



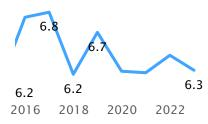
URM Master's Degrees



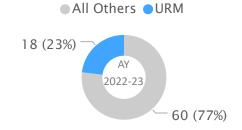
Doctoral Degrees Awarded



Ph.D. Time-to-Degree



URM Ph.D. Degrees



Academic year ending